


FRAUNHOFER INSTITUTE FOR ELECTRONIC NANO SYSTEMS ENAS



Fraunhofer ENAS is part of



Fraunhofer Institute for Electronic Nano Systems ENAS

Technologie-Campus 3 09126 Chemnitz | Germany

Contact person

Dr. Sascha Hermann Phone +49 371 45001-292 sascha.hermann@enas.fraunhofer.de

www.enas.fraunhofer.de

In cooperation with





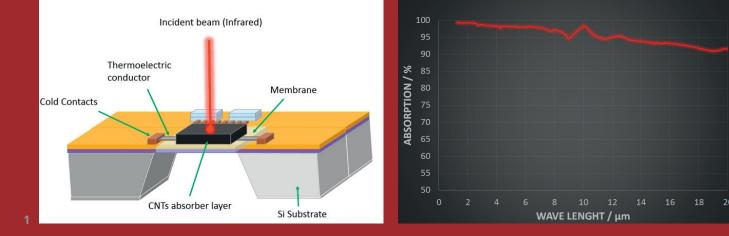
FUNCTIONAL CNT FILMS – ABSORPTION LAYERS FOR IR APPLICATIONS

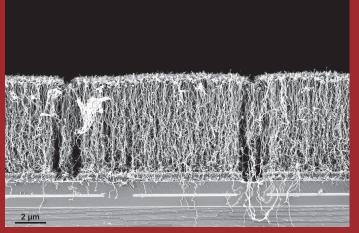
Next generation of micro optical infrared (IR) sensors require advanced absorbers which fulfil tough technological and material requirements. Current solutions considering materials such as black metals, filled polymers or $\lambda/4$ type layers are limited in absorption level, spectral range, heat capacity, mechanical instability and technology compatibility. A promising alternative represent directly integrated carbon nanotubes (CNTs) as absorption layers. Carbon nanotubes have the potential to overcome the mentioned limitations by offering high wavelength independent absorption capability and good thermal and mechanical properties at the same time. We offer wafer scale processes for integration of functional CNT layers in sensoric and electronic application. Thereby we provide solutions and developments reaching until the system level.


Available optical CNT-based absorber technology:

- Scalable wafer-scale process in ISO 4 cleanroom environment
- CVD growth of vertically aligned CNTs at process below 500 °C
- Structured growth
- MOEMS compatible integration technology for IR-absorbers and -emitters
- Growth on metallic and dielectric supports
- Process development service for customized layer configurations

Photo acknowledgments: Fraunhofer ENAS | All information contained in this datasheet is preliminary and subject to change. Furthermore, the described system is not a commercial product.







3

Advantages at a glance:

- High broadband absorption: above 95 % for $\lambda = 2$... 12 µm and above 90 % for $\lambda = 2$... 20 µm
- Temperature-stable up to 500 °C in $N_{\rm 2}$ atmosphere
- Good thermal conductivity and low density → low thermal mass for high speed sensors
- High technological compatibility: MEMS, MOEMS, CMOS

Possible Applications:

- Anti-reflective coatings
- Absorption layers for thermal IR sensors (Thermopiles, pyro detectors, e.g. for gas detection and thermography)
- Black layers for IR emitter (gas detection, e.g. for area monitoring, medicine and safety equipment)

 Schematic of a MEMS based infrared sensor or emitter with carbon nanotube as absorption layer as possible application.
Absorption behavior of CNT layers grown at temperatures below 500 °C.

 3 SEM cross section of CVD layers grown at temperatures below
500 °C and integrated in a sensor structure (heater layer can be seen under the CNTs).

4 Microscope image of patterned CNT absorption layers.

Absorption layer Property	Ultra thin metal layers	Black metal layers	Filled polymeres	λ/4 layers	Carbon Nanotubes
Absorption	< 50 %	98 %	90 %	n/a	> 95 %
Wavelength dependency	-	+	0		+
Thermal conduc- tivity	+	+	-	-	+
Integrability	+	-	+	+	+

Table: Important layer properties for IR sensors – Comparison and qualitative rating for carbon nanotubes and other common absorption materials.